
Operator's Manual SUPPLEMENT

MANCO MODEL NO 435-311

WARNING: Read Engine Owner's Manual, Vehicle Operator's Manual, and Supplement Carefully Before Operating Vehicle.

Parts List



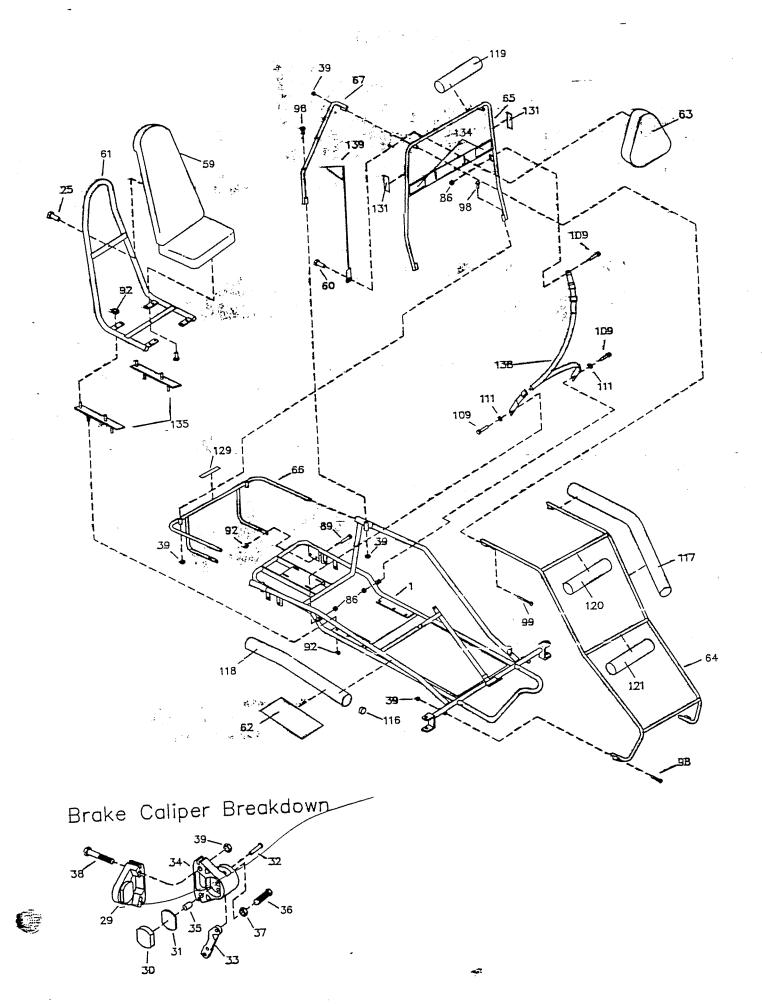


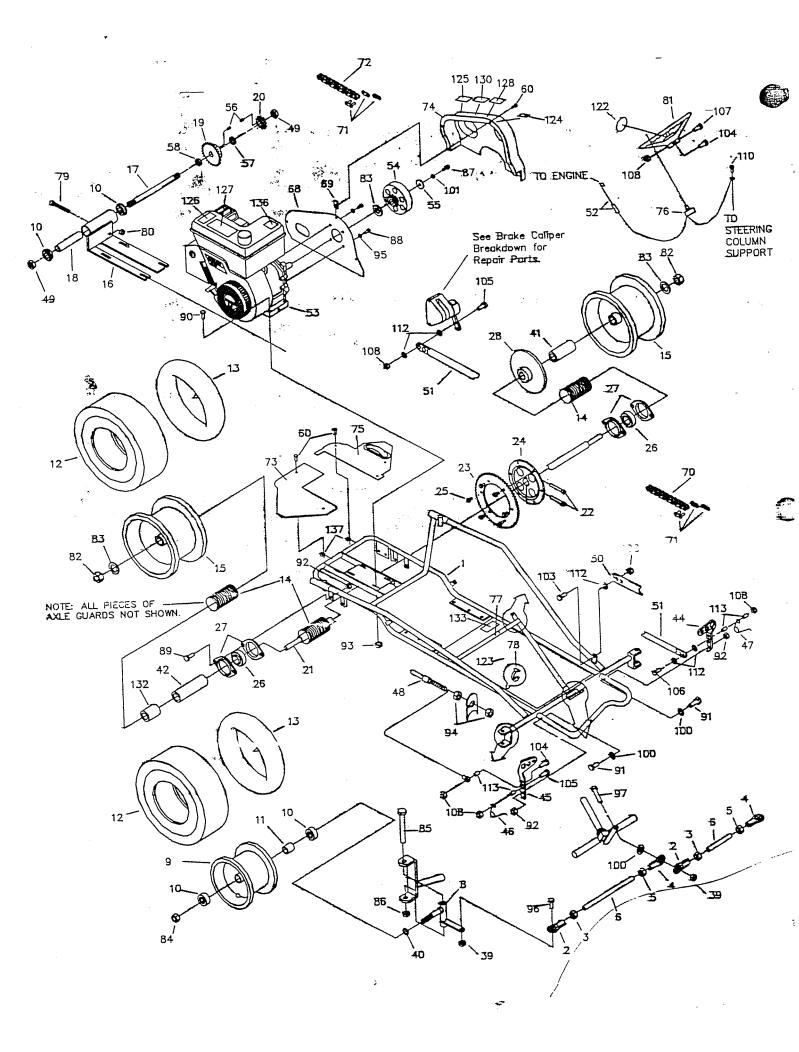
2) Type PART# into sites [Search Box] at GoKartsRus.com OPEN IN NEW TAB COPEN IN NEW TAB CO

3) Add all needed parts to Shopping Cart | Complete "Checkout" | ✓ Done!

If a part does not come up in a Site Search, please Contact Us (include part# in email)

BEFORE OPERATING THIS VEHICLE, THE OWNER AND/OR OPERATOR MUST UNDERSTAND THE VEHICLE WAS NOT DESIGNED OR MANUFACTURED TO MEET SPECIFICATIONS FOR USE ON PUBLIC ROADS, STREETS, HIGHWAYS, OR THOROUGHFARES AND HAVE READ AND HAVE AN UNDERSTANDING OF ALL THE INSTRUCTIONS FOR SAFE ASSEMBLY AND OPERATION AS WELL AS THE INSTRUCTIONS GOVERNING THE ENGINE AND OTHER PORTIONS OF THE VEHICLE.





REPAIR PARTS 435-311

			-				
				REF.	PART	DESCRIPTION	
REF.	PART	DESCRIPTION	!	NO.	<u>NO.</u>	Pedal Latch	- California
<u>NO.</u>				50	1982		
1		rame Lie Rod Asm. Short (incl. 2-6)				Brake Rod Wining Harness	1
MZA		Tie Rod End, RH Thread		.52	1406		1
2	•	Nut, 3/8-24 Jam RH		. 53 · ·		Engine, 5.5hp	
3		Tie Rod End, LH Thread	. **~	54	4195C	Clutch	
4		lie Rod Ello, Eli Tillono		:55	1398	Washer, 21/64 ID x 1-1/4"	
5 6		Nut, 3/8-24 Jam LH	, :	· 56	1031	Key, 3/16 sq x 1/2"	
6	4352	Tie Rod		57	1119	Spacer, 5/8 ID x 1/8"	NG
7		- 1 N - 1 off		58	1937	Spacer, 5/8 ID x 1/4	N
NI		Spindle, Left		59	4324	Seat Pad, Back/Bottom	RT
8	6257-2	Spindle, Right		6D	1876	Bolt, 1/4-20 x 5/8" Whiz Flange	
9	9309FP	Wheel Asm, Front (incl. 19-13)		61	9973-2	Seat Frame	
1D	5090 🦼	Bearing, 5/8" ID w/ Snap Ring	:	· 62	9800	Arm Pad Cover	"d s € dig
11	5950	Spanner, 5/8" ID x 2-1/8"	. *.	6 3	6320	Headrest Pad	
12	4915	Tire, 145/70 x 6 Knobby		6 4	954D-2	Front Bar	
13	3802	Tube, 6" (Repair Part Only)		65	9547-2	Center Bar	1
14	K435-311	Axle Guard Repair Kit		66	9554-2	Rear Bar	:
15	874 9	Wheel Asm, Rear (incl. 18-20)		67	9549-2	Rear Upright Bar	
*1 5	6558-2	Speed Reducer Chassis		68	8682	Cover Plate	
17	6563	Jackshaft		69	2449	Nut, Tinnerman	
18	6568	Spanner		70	9514	Chain, #420 x 62 Pitch (Incl 71)	
19	8761	Sprocket, 420P x 15T		71	2037	Master Link, #420	
20	1125s	Sprocket, 420P x 9T		72	9724	Chain, #420 x 42 Pitch (Incl 71)	
21	9693H	'Axle Shaft		73	8230	Right Deck Cover	-
ASM	6420H	Sprockel Asm. (incl. 22-25)		74 74	8690	Drive Cover	
22	6701	Bolt, 5/16-18 x 1" Socket Head	4	75	8982	Left Deck Cover Asm	: 4
23	6282	Sprocket, 420P x 54T		76	9799	Stop Switch Assembly	
. 24	6280H	Hish Sprocket		77	1463	Bushing, Insulating	
25	9006	Bolt, 1/4-20 x 1/2" Whiz Flange		78	1019	Ту-Wгар	
26	3941H	Bearing, 1" ID		79	2385	Bolt, 3/8-16 x 4"	
	1760	Bearing Flange		80	1128	Nut, 3/8-16	
.27	9511H	Brake Disk		81	6038	Steering Wheel	
28	9598	Brake Caliner (incl. 29-39)		82	9162	Nut, 3/4-10 Toplock	
ASM	9810	Brake Pad Service Kit (Incl. 29-31)		83	1194	Washer, 3/4" Flat	â
ASM		MB-1 Service Kit (incl. 32-34)		84	1046	Nut, 5/8-11 Toplock	
ASM	DD34	Anvil with Brake Lining		85	1264	Bolt, 1/2-13 x 3-1/2"	
29	•	Brake Lining		B6	1012	Nut, 1/2-13 Toplock	
30	*	Backing Plate			1491	Bott, 5/16-24 X 3/4"	
31		Groove Pin		187	9101	Bolt, 5/16-18 x 1/2"	;
32	™			88		Bolt, 5/16-18 x 3/4"	
33	*	Lever		89		Bolt 5/16-18 x 1-1/2"	:
34	*	Housing		90		Bolt, 5/16-18 x 1-1/2", 7/8" Shou	nger
35	393D	Actuator Pin		91	4400	Nut 5/16-18 Toplock	
36	3931	Adjuster Screw		92			
37	3932	Jam Nut		93			i
38	9158	Bolt, 3/8-16 x 2-1/4"		94		THE TIME	
39	9085	Nut, 3/8-16 Toplock		95		v = 0 d0 4 d177#	
40	5157	Spacer, 5/8" ID x 3/4"		96	- 4 4 44	- · · · · · · · · · · · · · · · · · · ·	
41		Spacer, 1" ID x 3"		97		mm 45 0 4 MM	
42		Spacer, 1" ID x 3-9/16"		98			
43				. 99			
44		Brake Pedal		1.0			
45		Throttle Pedal		1.0			В
46		Spring, Left Wound		10		" 414 OD 7/47	
47		Spring, Right Wound		10		_ 1. 4/4 AA 5 7/9" W/ NV/HCK	
48		Throttle Cable		10	916	- 1. 4/4 OO × 47	
49		. man a di bulum		11	os 184°	7 Bolt, 1/4-20 x 1"	
***	, ,,,,,	`					

REPAIR PARTS 435-311

REF. NO. 106 107 108 109 110 111 112 113 114 115 116 ASM 117 118 119 120	PART NO. 1849 9080 9057 9188 9796 9022 1854 1389 9776 9798*** 9758** 9759** 9763** 9764**	DESCRIPTION Bolt, 1/4-20 x 1-1/2" Bolt, 1/4-20 x 2-3/4" Nut, 1/4-20 Toplock Bolt, 1/2-13 x 1-1/4" Bolt, 12-24 x 1/2" Self Tapping Washer, 1/2 Flat Washer, No. 14 Flat Bushing, 1/4" ID x 5/16" Clamp, 3/4" ID Foam Replacement Kit (incl. 117-121) Foam, 43" Foam, 30" Foam, 16" Foam, 15"	REF. NO. 128 129 130 131 132 133 134 135 136 137 NI 138 139 NI NI	PART NO. 4912 9679 1049 6540 2265 8154 8138 8132 5964 8266 8227 8373 8445 2684E 4350 9212r4	DESCRIPTION Decal, Warning Chain Guard Decal, Warning No Riders Allowed Decal, Caution Drive Cover Decal, Helmet Warning Spacer, 1"ID x 3/4" Decal, Age Restriction Decal, Warning: Entanglement Seat Frame Riser Decal, Warning Kart Shipped w/o Oil Loop Clip Tinnerman (used on PN 8266) Seat belt, Shoulder/Lap Safety Flag Engine Owner's Manual 475-112 Vehicle Operator's Manual Vehicle Assembly Instructions
121 122 123 124 125 126 127	9765** 3296 4341 6791 9373 9677 9678	Foam, 14* Decal, Steering Wheel Center Decal, Floor Pan Decal, Oil Clutch Here Decal, Tire Pressure Decal, Warning Hot Surfaces Decal, Warning Engine Exhaust	ASM = Assembly NI = Not Illustrated.		