Operator's Manual SUPPLEMENT Model No. 706/707

AWARNING:

Read Engine
Owner's Manual,
Vehicle Operator's
Manual, and
Supplement
Carefully Before
Operating Vehicle.

Parts List

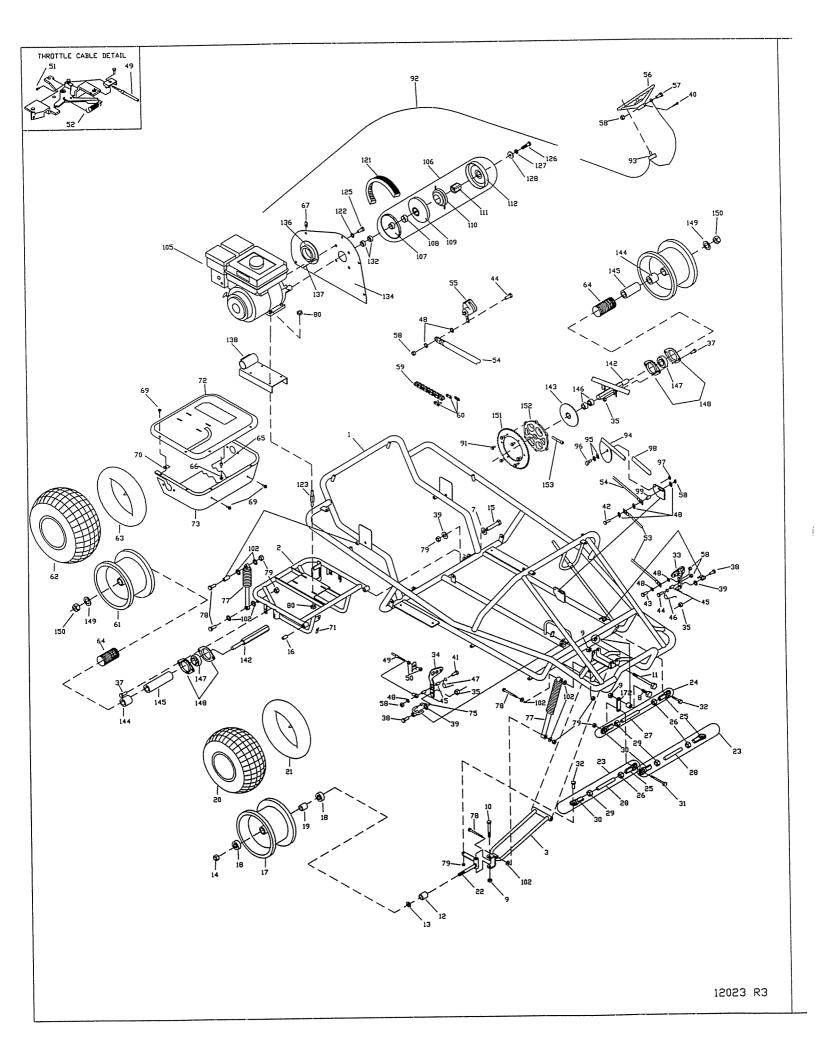


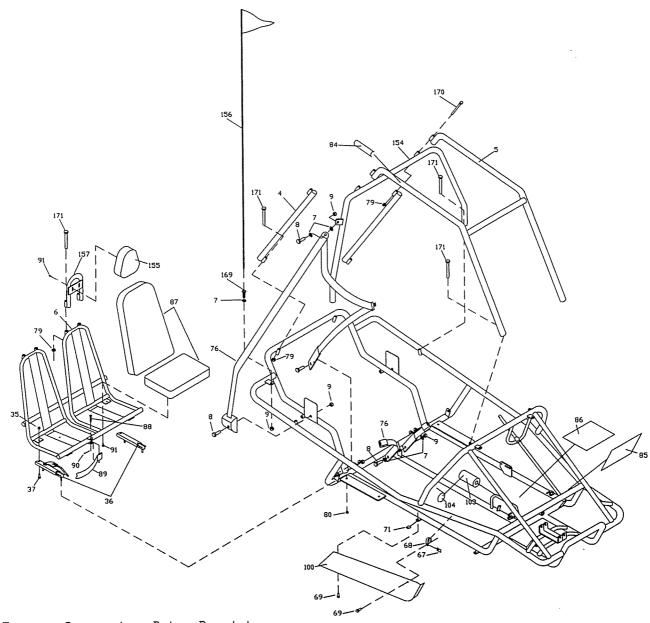


THIS VEHICLE IS FOR OFF-ROAD USE ONLY

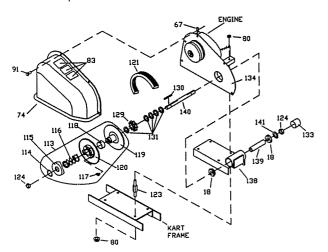
BEFORE OPERATING THIS VEHICLE, THE OWNER AND/OR OPERATOR MUST UNDERSTAND THE VEHICLE WAS NOT DESIGNED OR MANUFACTURED TO MEET SPECIFICATIONS FOR USE ON STREETS, HIGHWAYS, OR THOROUGHFARES AND HAVE READ AND HAVE AN UNDERSTANDING OF ALL THE INSTRUCTIONS FOR SAFE ASSEMBLY AND OPERATION AS WELL AS THE INSTRUCTIONS GOVERNING THE ENGINE AND OTHER PORTIONS OF THE VEHICLE.

09/11/02 **12023R3**

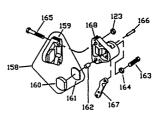




Torque Converter Drive Breakdown



Brake Caliper Breakdown



Orientation of lever and hardware may vary.

PARTS LIST MODEL 7XX

NO NO DESCRIPTION NO DESCRIPTION 1 12458-5 FRAME FOOR RED BARON 54 11996-2 BAKE ROD REAR 706 GBLK 2 12386 SWINIG ARM - REAR GBLK 55 9597 3 11995-2Z SWINIG ARM FRONT RH WZERK 56 12499 5 11925-5 CWERNEAD BAR 708 RED BARON 57 9103 801	REF	PART		REF	PART	
12366 SWINIG ARM - REAR GBLK 55 9597 BRAKE CALIPER MB1 31 1954-22 SWINIG ARM FRONT RH WZERK NI 12481 STEERING WHEEL DECORATIVE CAP 1419-55 CAN STEERING WHEEL AND STEERING WHEEL DECORATIVE CAP 1419-55 CAN STEERING WHEEL DATA WHEEL AND STEERING WHEEL DECORATIVE CAP 1419-55 CAN STEERING WHEEL DECORATIVE CAP 1419-55 CAN STEERING WHEEL DECORATIVE CAP 1419-55 CAN STEERING WHEEL DECORATIVE CAP 14						
3		12458-5				
NI	2					
11923-5		11954-2Z				
11925-5 OVERNEAD BAR 706 RED BARON 58 9057 NUT 1/4-20 TL Z FATRAME 7058 GBLK 59 6611 2037 MASTER LINK #420 8 9188 BOLT 1/2-13 X 1.50 HHCS G5 Z 61 10381 MH ASM 81M 18280 KM 1102-13 X 1.00 HHCS G5 Z 62 3548 TIRE 18/9.50-8 KNOBBY 1012 NUT 1/2-13 X 1.50 HHCS G5 Z 63 4430 TUBE 8" (REPAIR PART ONLY) 10834 BOLT 1/2-13 X 3.750 HHCS G5 Z 64 69631 10381 MH ASM 81M 18280 KM TIRE 18/9.50-8 KNOBBY 10834 BOLT 1/2-13 X 7.00 HHCS G5 Z 64 69631 10086 A3/12 L 1.625 ID SPACER SPLIT .812CD .625ID 1.000L 65 9674-16 SPACER 3/8 ID X 3/8 L ZINC PLTD 1119 SPACER SPLIT .812CD .625ID 1.000L 65 9889 BOLT 1/4-20 X 3/78 L ZINC PLTD 1119 SPACER SPLIT .812CD .625ID 1.000L 65 9889 BOLT 1/4-20 X 3/78 L ZINC PLTD 1119 SPACER SPLIT .812CD .625ID 1.000L 65 9874-16 SPACER 3/8 ID X 3/8 L ZINC PLTD 1119 SPACER SPLIT .812CD .625ID 1.000L 65 9889 BOLT 1/4-20 X 3/78 L ZINC PLTD 11241 BOLT SHOULDER 1/2XI.875 66 9189 BOLT 1/4-20 X 3/78 L ZINC PLTD 11241 BOLT SHOULDER 1/2XI.875 68 11337 LOOP CLIP 1.25 ID LOOP CLI	NI	11955-2Z	SWING ARM FRONT LH W/ZERK			
12011-2		11923-5	REAR BAR 706 RED BARON			
		11925-5	OVERHEAD BAR 706 RED BARON			
7 9022 WASHER 1/2 STD FLAT Z 60 2037 MASTER LINK #420 N 9 1012 NUT 1/2-13 X 1.50 HHCS 65 Z 61 10381 WH ASM 81 182950 KN OBBY 1012 NUT 1/2-13 X 1.50 HHCS 65 Z 61 3548 TIRE 18/9 50-8 KNOBBY 10 1264 BOLT 1/2-13 X 3.750 HHCS G2 Z 63 343 TIRE 18/9 50-8 KNOBBY 11 10834 BOLT 1/2-13 X 7.00 HHCS G5 Z 64 G0631 LOOM 6.312 L 1.625 ID SPACER SPLIT. 8120D. 625 ID 1.000L. 65 9674-16 SPACER SPLIT. 8120D. 625 ID 1.000L. 65 9674-16 SPACER SPLIT. 8120D. 625 ID 1.000L 65 9189 BOLT 1/4-20 X 8.75 HH WF Z NUT 1/4-20 CLIP DE 1/2 HI 1046 NUT 5/8-11 TL HEX Z 67 8227 NUT 1/4-20 CLIP DE 1/2 HI 1046 NUT 5/8-11 TL HEX Z 67 8227 NUT 1/4-20 CLIP LOOP CLIP 1.25 ID L	6	12011-2	SEAT FRAME 706B GBLK			
9 1012 NUT 1/2-13 X 17-50 HHCS G2 Z 63 1430 TUBE 6" (REPAIR PART ONLY) 10 124 BOLT 1/2-13 X 37-50 HHCS G5 Z 64 G0631 11 10834 BOLT 1/2-13 X 37-50 HHCS G5 Z 64 G0631 12 1104 SPACER SPLIT .812OD .625ID 1.000L 13 1119 SPACER SPLIT .812OD .625ID 1.000L 13 1119 SPACER SPLIT .812OD .625ID 1.000L 14 1046 NUT 5/8-11 TL HEX Z 67 8227 14 1046 NUT 5/8-11 TL HEX Z 67 8227 14 1046 NUT 5/8-11 TL HEX Z 67 8227 14 1046 NUT 5/8-11 TL HEX Z 67 8227 14 1046 NUT 5/8-11 TL HEX Z 67 8227 14 1047 BOLT SHOULDER (1/2X1.875 68 11387 16 12140 BUSHING .50 ID X .625 OD X 1.25 69 1876 16 12140 BUSHING .50 ID X .625 OD X 1.25 69 1876 17 12490 WHEL ASM 6" (INCC. 18-20) 70 11824 NUT 1/4-20 X .875 IH WF Z 18 5990 BEARING .6/8 ID 1-3/8 OD 71 2449 19 5950 SPANNER 5/8 ID X 2-1/8 20 4915C TIRE 145/70 X 6 KNOBBY 73 12259 21 3802 TUBE 6" (REPAIR PART ONLY) 74 11776 21 3802 TUBE 6" (REPAIR PART ONLY) 74 11776 21 3802 TUBE 6" (REPAIR PART ONLY) 74 11776 21 11950-2Z SPINDLE LH 7/06 GBLK W/ZERK 76 8778 21 12001 TIE ROD ASSM. 706 SHORT 78 9190 22 11867 TIE ROD 5" NI 11330 23 1202 TIE ROD ASSM. 706 SHORT 78 9190 34 69092 NUT 3/8-24 JAM RH 85 11835 35 11887 TIE ROD 16" NI 11330 36 293-16 PEDAL BRAKE - ZINC PLTD 89 4372 37 1968 BOLT 3/8-16 X 1.500 HHCS G5 Z 87 11636 38 6293-16 PEDAL BRAKE - ZINC PLTD 90 9116 39 9092 NUT 3/8-14 X 2.250 HHCS G5 Z 87 11636 38 6655 SEAT SLIDE PAIR 917 BOLT 1/4-20 X .250 HHCS G5 Z 95 1447 47 BOLT 1/4-20 X .250 HHCS G5 Z 95 1447 48 BOLT 1/4-20 X .150 HHCS G5 Z 95 1447 49 1960 BOLT 1/4-20 X .250 HHCS G5 Z 95 6441 41 848 BOLT 1/4-20 X .150 HHCS G5 Z 95 6441 41 848 BOLT 1/4-20 X .150 HHCS G5 Z 95 6441 41 848 BOLT 1/4-20 X .150 HHCS G5 Z 95 6441 41 848 BOLT 1/4-20 X .150 HHCS G5 Z 95 6441 41 848 BOLT 1/4-20 X .150 HHCS G5 Z 95 6441 41 848 BOLT 1/4-20 X .150 HHCS G5 Z 95 6441 41 848 BOLT 1/4-20 X .150 HHCS G5 Z 95 6441 41 848 BOLT 1/4-20 X .150 HHCS G5 Z 95 6441 41 848 BOLT 1/4-20 X .150 HHCS G5 Z 95 6441 41 848 BOLT 1/4-20 X .150 HHCS G5 Z 95 6441 41 849 BOLT 1/4-20 X .150 HHCS G5 Z 95 6441 41 849 BOLT 1/4-20 X .150 HHCS G5 Z 96 9172	7	9022				
1084 BOLT 1/2-13 X 3,750 HHCS G2 Z 63	8	9188	BOLT 1/2-13 X 1.50 HHCS G5 Z			
10834	9	1012				
1104 SPACER SPLIT .8120D .625ID 1.000L 65 9674-16 SPACER .875 ID 1.082 L ZINC PLTD 1119 SPACER .625ID 1.0620D .125THK Z 66 9189 BOLT 1/4-20 X .875 HH WF Z 1141 1046 NUT 5/8-11 TL HEX Z 67 8227 NUT 1/4-20 C LIP 1241 1241 BOLT SHOULDER 1/2X1.875 68 11387 LOOP CLIP 1.25 ID NUT 1/4-20 X .625 DN X .25 1241 1241 BOLT SHOULDER 1/2X1.875 68 11387 LOOP CLIP 1.25 ID NUT 1/4-20 X .625 HH WF Z NUT 1/4-20 X .625 HH WF Z NUT TINNERMAN 2372-04 NUT SINDER .67 (REPAIR PART ONLY) NUT 1/951-22 SPINDLE LH 7/06 (BBLK W/ZERK 75 9929 RUBBER CAP .25ID X.25 BLACK NUT 1/951-22 SPINDLE LH 7/06 (BBLK W/ZERK 75 9929 RUBBER CAP .25ID X.25 BLACK NUT 3/8-24 JAM RH NUT 3/8-24 JAM RH NUT 3/8-24 JAM RH NUT 3/8-24 JAM RH NUT 3/8-24 JAM LH NUT 3/8-16 X 1.250 HHCS G5 Z NUT 3/8-24 JAM LH NUT 3/8-16 X 1.250 HHCS G5 Z NUT 3/8-16 X 1.500 HHCS G5 Z	10	1264	BOLT 1/2-13 X 3.750 HHCS G2 Z			
1119 SPACER SSID 1.062/DD .125THK Z 66 9188 BOLT 1/14-20 X.875 HH WF Z 141	11	10834				
14	12	1104	SPACER SPLIT .812OD .625ID 1.000L			SPACER 3/8 ID X 3/8 L ZINC PLTD
15	13	1119	SPACER .625ID 1.062OD .125THK Z			
12140	14	1046				
17	15	12141				
18	16	12140	BUSHING .50 ID X .625 OD X 1.25			
19	17	12490	WHEEL ASM 6" (INCL 18-20)			NUT TINNERMAN 2372-04
201 3802 TIRE 145/70 X 6 KNOBBY 73 12259 COVER BOTTOM	18	5090	BEARING 5/8 ID 1-3/8 OD		2449	
13802	19	5950	SPANNER 5/8 ID X 2-1/8		12456	
NI	20	4915C		73	12259	
11950-2Z	21	3802	TUBE 6" (REPAIR PART ONLY)	74	11776	TAV COVER 2XX4XX
12002 TIE ROD ASSM. 706 LONG 77 12015 SHOCK ABSORBER	NI	11951-2Z	SPINDLE LH 706 GBLK W/ZERK	75	9929	RUBBER CAP .25ID X .25 BLACK
24 12001 TIE ROD ASSM. 706 SHORT 78 9190 BOLT 3/8-16 X 3.250 HHCS G5 Z 25 1414 ROD END, RH THREAD 79 9085 NUT 3/8-16 TL HEX Z 26 9092 NUT 3/8-24 JAM RH 80 1263 NUT 5/16-18 HEX WF Z 27 11886 TIE ROD 5" NI 11330 DECAL SHEET-WARNINGS (LARGE) 28 11887 TIE ROD 16.5" 84 12008 DECAL SHEET-WARNINGS (SM.#2) 29 9024 NUT 3/8-24 JAM LH 85 11835 DECAL - FLOOR REST SCUFF 30 1415 ROD END, LH THREAD 86 11836 DECAL - FLOOR RAN SCUFF 31 9158 BOLT 3/8-16 X 2.250 HHCS G5 Z 87 11636 SEAT - BACK/BOTTOM SGL PLAIN 32 9146 BOLT 3/8-16 X 1.500 HHCS G5 Z 88 9992 PIN CLEVIS .250 X 1.500 34 6309-16 PEDAL BRAKE - ZINC PLTD 90 9116 PIN COTTER 3/32 X .750 Z 35 1189 NUT 5/16-18 KT T. Z 91 9006 BOLT 1/4-20 X .500 HW	22	11950-2Z	SPINDLE RH 706 GBLK W/ZERK	76	8778	HARNESS LAP SHOULDER REST
25 1414 ROD END, RH THREAD 79 9085 NUT 3/8-16 TL HEX Z 26 9092 NUT 3/8-24 JAM RH 80 1263 NUT 5/16-18 HEX WF Z 27 11886 TIE ROD 5" NI 11330 DECAL SHEET-WARNINGS (LARGE) 28 11887 TIE ROD 16.5" 84 12008 DECAL SHEET-WARNINGS (SM.#2) 29 9024 NUT 3/8-24 JAM LH 85 11835 DECAL - FOOTREST SCUFF 30 1415 ROD END, LH THREAD 86 11836 DECAL - FLOOR PAN SCUFF 31 9158 BOLT 3/8-16 X 1.500 HHCS G5 Z 87 11636 SEAT - BACK/BOTTOM SGL PLAIN 32 9146 BOLT 3/8-16 X 1.500 HHCS G5 Z 88 9992 PIN CLEVIS .250 X 1.500 33 6293-16 PEDAL BRAKE - ZINC PLTD 89 4372 HANDHOLD 34 6309-16 PEDAL THROTTIE - ZINC PLTD 90 9116 PIN COTTER 3/32 X .750 Z 35 1189 NUT 5/16-18 X 1.000 HHCS G5 Z 93 12459 STOP SWITCH WIRE ASM (706) 36	23	12002	TIE ROD ASSM. 706 LONG	77	12015	SHOCK ABSORBER
26 9092 NUT 3/8-24 JAM RH 80 1263 NUT 5/16-18 HEX WF Z 27 11886 TIE ROD 5" NI 11330 DECAL SHEET-WARNINGS (LARGE) 28 11887 TIE ROD 16.5" 84 12008 DECAL SHEET-WARNINGS (SM.#2) 29 9024 NUT 3/8-24 JAM LH 85 11835 DECAL - FOOTREST SCUFF 30 1415 ROD END, LH THREAD 86 11836 DECAL - FLOOR PAN SCUFF 31 9158 BOLT 3/8-16 X 2.250 HHCS G5 Z 87 11636 SEAT - BACK/BOTTOM SGL PLAIN 32 9146 BOLT 3/8-16 X 1.500 HHCS G5 Z 88 9992 PIN CLEVIS .250 X 1.500 33 6293-16 PEDAL BRAKE - ZINC PLTD 89 4372 HANDHOLD 34 6309-16 PEDAL THROTTLE - ZINC PLTD 90 9116 PIN COTTER 3/32 X .750 Z 35 1189 NUT 5/16-18 KT LZ 91 9006 BOLT 1/4-20 X .500 HHWF 36 8655 SEAT SLIDE PAIR 92 12323 STOP SWITCH WIRE (706) 37 <	24	12001	TIE ROD ASSM. 706 SHORT	78	9190	BOLT 3/8-16 X 3.250 HHCS G5 Z
27 11886 TIE ROD 5" NI 11330 DECAL SHEET-WARNINGS (LARGE) 28 11887 TIE ROD 16.5" 84 12008 DECAL SHEET-WARNINGS (SM.#2) 29 9024 NUT 3/8-24 JAM LH 85 11835 DECAL - FOOTREST SCUFF 30 1415 ROD END, LH THREAD 86 11836 DECAL - FLOOR PAN SCUFF 31 9158 BOLT 3/8-16 X 2.250 HHCS G5 Z 87 11636 SEAT - BACK/BOTTOM SGL PLAIN 32 9146 BOLT 3/8-16 X 1.500 HHCS G5 Z 88 9992 PIN CLEVIS .250 X 1.500 33 6293-16 PEDAL BRAKE - ZINC PLTD 89 4372 HANDHOLD 34 6309-16 PEDAL THROTTLE - ZINC PLTD 90 9116 PIN COTTER 3/32 X .750 Z 35 1189 NUT 5/16-18 HEX TL Z 91 9006 BOLT 1/4-20 X .500 HH WF 36 8655 SEAT SLIDE PAIR 92 12323 STOP SWITCH WIRE ASM (706) 37 9176 BOLT 5/16-18 X11/16THD SHOULDER NI 12756 RUN LIGHT KIT (707)	25	1414	ROD END, RH THREAD	79	9085	NUT 3/8-16 TL HEX Z
28 11887 TIE ROD 16.5" 84 12008 DECAL SHEET-WARNINGS (SM.#2) 29 9024 NUT 3/8-24 JAM LH 85 11835 DECAL - FOOTREST SCUFF 30 1415 ROD END, LH THREAD 86 11836 DECAL - FLOOR PAN SCUFF 31 9158 BOLT 3/8-16 X 2.250 HHCS G5 Z 87 11836 SEAT - BACK/BOTTOM SGL PLAIN 32 9146 BOLT 3/8-16 X 1.500 HHCS G5 Z 88 9992 PIN CLEVIS .250 X 1.500 33 6293-16 PEDAL BRAKE - ZINC PLTD 89 4372 HANDHOLD 34 6309-16 PEDAL THROTTILE - ZINC PLTD 90 9116 PIN COTTER 3/32 X .750 Z 35 1189 NUT 5/16-18 HEX TL Z 91 9006 BOLT 1/4-20 X .500 HH WF 36 8655 SEAT SLIDE PAIR 92 12323 STOP SWITCH WIRE (706) 37 9176 BOLT 5/16-18 X 1.000 HHCS G5 Z 93 12459 STOP SWITCH WIRE ASM (706) 38 1447 BOLT 5/16-18 X11/16THD SHOULDER NI 10184 LIGHTS (PAIR) (707)	26	9092	NUT 3/8-24 JAM RH	80	1263	
29 9024 NUT 3/8-24 JAM LH 85 11835 DECAL - FOOTREST SCUFF 30 1415 ROD END, LH THREAD 86 11836 DECAL - FLOOR PAN SCUFF 31 9158 BOLT 3/8-16 X 2.250 HHCS G5 Z 87 11636 SEAT - BACK/BOTTOM SGL PLAIN 32 9146 BOLT 3/8-16 X 1.500 HHCS G5 Z 88 9992 PIN CLEVIS .250 X 1.500 33 6293-16 PEDAL BRAKE - ZINC PLTD 89 4372 HANDHOLD 34 6309-16 PEDAL THROTTLE - ZINC PLTD 90 9116 PIN COTTER 3/32 X .750 Z 35 1189 NUT 5/16-18 HEX TL Z 91 9006 BOLT 1/4-20 X .500 HH WF 36 8655 SEAT SLIDE PAIR 92 12323 STOP SWITCH WIRE (706) 37 9176 BOLT 5/16-18 X 1.000 HHCS G5 Z 93 12459 STOP SWITCH WIRE (706) 38 1447 BOLT 5/16-18 X11/16THD SHOULDER NI 12756 RUN LIGHT KIT (707) 39 9091 WASHER FLAT 3/8 SAE N NI 10184 LIGHTS (PAIR) (707)	27	11886	TIE ROD 5"	NI	11330	DECAL SHEET-WARNINGS (LARGE)
30 1415 ROD END, LH THREAD 86 11836 DECAL - FLOOR PAN SCUFF 31 9158 BOLT 3/8-16 X 2.250 HHCS G5 Z 87 11636 SEAT - BACK/BOTTOM SGL PLAIN 32 9146 BOLT 3/8-16 X 1.500 HHCS G5 Z 88 9992 PIN CLEVIS .250 X 1.500 33 6293-16 PEDAL BRAKE - ZINC PLTD 89 4372 HANDHOLD 34 6309-16 PEDAL THROTTLE - ZINC PLTD 90 9116 PIN COTTER 3/32 X .750 Z 35 1189 NUT 5/16-18 HEX TL Z 91 9006 BOLT 1/4-20 X .500 HH WF 36 8655 SEAT SLIDE PAIR 92 12323 STOP SWITCH WIRE ASM (706) 37 9176 BOLT 5/16-18 X 1.000 HHCS G5 Z 93 12459 STOP SWITCH WIRE ASM (706) 38 1447 BOLT 5/16-18 X11/16THD SHOULDER NI 12756 RUN LIGHT KIT (707) 39 9091 WASHER FLAT 3/8 SAE N NI 10184 LIGHTS (PAIR) (707) 40 9160 BOLT 1/4-20 X 1.500 HHCS G5 Z 94 6773-2 PARKING BRAKE HANDLE WMT </td <td>28</td> <td>11887</td> <td>TIE ROD 16.5"</td> <td>84</td> <td>12008</td> <td>DECAL SHEET-WARNINGS (SM.#2)</td>	28	11887	TIE ROD 16.5"	84	12008	DECAL SHEET-WARNINGS (SM.#2)
31 9158 BOLT 3/8-16 X 2.250 HHCS G5 Z 87 11636 SEAT - BACK/BOTTOM SGL PLAIN 32 9146 BOLT 3/8-16 X 1.500 HHCS G5 Z 88 9992 PIN CLEVIS .250 X 1.500 BOLT 3/8-16 PEDAL BRAKE - ZINC PLTD 89 4372 HANDHOLD 4 16309-16 PEDAL THROTTLE - ZINC PLTD 90 9116 PIN COTTER 3/32 X .750 Z 1189 NUT 5/16-18 HEX TL Z 91 9006 BOLT 1/4-20 X .500 HH WF 36 8655 SEAT SLIDE PAIR 92 12323 STOP SWITCH WIRE (706) 37 9176 BOLT 5/16-18 X 1.000 HHCS G5 Z 93 12459 STOP SWITCH WIRE ASM (706) 38 1447 BOLT 5/16-18X11/16THD SHOULDER NI 12756 RUN LIGHT KIT (707) 39 9091 WASHER FLAT 3/8 SAE N NI 10184 LIGHTS (PAIR) (707) 40 9160 BOLT 1/4-20 X .875 HHCS NL G5 Z 94 6773-2 PARKING BRAKE HANDLE WDMT 41 1848 BOLT 1/4-20 X 1.250 HHCS G5 Z 95 6441 WASHER 3/8 SPRING 42 1849 BOLT 1/4-20 X 1.500 HHCS G5 Z 95 6441 WASHER 3/8 SPRING 44 1847 BOLT 1/4-20 X .750 HHCS G5 Z 96 9172 BOLT SHOULDER 3/8 X 1/4 SH 1846 BOLT 1/4-20 X .031G X .313 99 9869 SPACER .250ID .312OD .625 BR 46 9502 SPRING PEDAL LEFT WOUND 100 12018 PANEL 706 RH SIDE 47 9503 SPRING PEDAL LEFT WOUND 101 12019 PANEL 706 RH SIDE 48 1854 WASHER NBR 14 FLAT MS Z 102 9125 WASHER FLAT 3/8 USS W 49 8251 THROTTLE CABLE 74.5 IN 103 12039 FOAM 2.25 X .88 X 4.500 BLACK 50 9058 NUT 5/16-24 JAM 104 1019 CABLE TIE - BIG BLACK T40ROW 51 12347 SWIVEL SCREW 105 PANEL 706 C, 5HP OHC (706)	29	9024	NUT 3/8-24 JAM LH	85	11835	
32 9146 BOLT 3/8-16 X 1.500 HHCS G5 Z 88 9992 PIN CLEVIS .250 X 1.500 33 6293-16 PEDAL BRAKE - ZINC PLTD 89 4372 HANDHOLD 34 6309-16 PEDAL THROTTLE - ZINC PLTD 90 9116 PIN COTTER 3/32 X .750 Z 35 1189 NUT 5/16-18 HEX TL Z 91 9006 BOLT 1/4-20 X .500 HH WF 36 8655 SEAT SLIDE PAIR 92 12323 STOP SWITCH WIRE (706) 37 9176 BOLT 5/16-18 X 1.000 HHCS G5 Z 93 12459 STOP SWITCH WIRE ASM (706) 38 1447 BOLT 5/16-18 X 1.000 HHCS G5 Z 93 12459 STOP SWITCH WIRE ASM (706) 39 9091 WASHER FLAT 3/8 SAE N NI 12756 RUN LIGHT KIT (707) 40 9160 BOLT 1/4-20 X .875 HHCS NL G5 Z 94 6773-2 PARKING BRAKE HANDLE WDMT 41 1848 BOLT 1/4-20 X 1.500 HHCS G5 Z 95 6441 WASHER 3/8 SPRING 42 1849 BOLT 1/4-20 X 1.500 HHCS G5 Z 96 9172 BOLT SHOULDER 3/8 X 1/	30	1415	ROD END, LH THREAD	86	11836	DECAL - FLOOR PAN SCUFF
33 6293-16 PEDAL BRAKE - ZINC PLTD 89 4372 HANDHOLD 34 6309-16 PEDAL THROTTLE - ZINC PLTD 90 9116 PIN COTTER 3/32 X .750 Z 35 1189 NUT 5/16-18 HEX TL Z 91 9006 BOLT 1/4-20 X .500 HH WF 36 8655 SEAT SLIDE PAIR 92 12323 STOP SWITCH WIRE (706) 37 9176 BOLT 5/16-18 X 1.000 HHCS G5 Z 93 12459 STOP SWITCH WIRE ASM (706) 38 1447 BOLT 5/16-18 X 11/16THD SHOULDER NI 12756 RUN LIGHT KIT (707) 39 9091 WASHER FLAT 3/8 SAE N NI 10184 LIGHTS (PAIR) (707) 40 9160 BOLT 1/4-20 X .875 HHCS NL G5 Z 94 6773-2 PARKING BRAKE HANDLE WDMT 41 1848 BOLT 1/4-20 X 1.250 HHCS G5 Z 95 6441 WASHER 3/8 SPRING 42 1849 BOLT 1/4-20 X 1.500 HHCS G5 Z 96 9172 BOLT SHOULDER 3/8 X 1/4 SH 43 1846 BOLT 1/4-20 X 1.000 HHCS G5 Z 97 6440 NUT 5/16-18 JAM	31	9158	BOLT 3/8-16 X 2.250 HHCS G5 Z	87	11636	SEAT - BACK/BOTTOM SGL PLAIN
34 6309-16 PEDAL THROTTLE - ZINC PLTD 90 9116 PIN COTTER 3/32 X .750 Z 35 1189 NUT 5/16-18 HEX TL Z 91 9006 BOLT 1/4-20 X .500 HH WF 36 8655 SEAT SLIDE PAIR 92 12323 STOP SWITCH WIRE (706) 37 9176 BOLT 5/16-18 X 1.000 HHCS G5 Z 93 12459 STOP SWITCH WIRE ASM (706) 38 1447 BOLT 5/16-18 X11/16THD SHOULDER NI 12756 RUN LIGHT KIT (707) 39 9091 WASHER FLAT 3/8 SAE N NI 10184 LIGHTS (PAIR) (707) 40 9160 BOLT 1/4-20 X .875 HHCS NL G5 Z 94 6773-2 PARKING BRAKE HANDLE WDMT 41 1848 BOLT 1/4-20 X 1.250 HHCS G5 Z 95 6441 WASHER 3/8 SPRING 42 1849 BOLT 1/4-20 X 1.500 HHCS G5 Z 96 9172 BOLT SHOULDER 3/8 X 1/4 SH 43 1846 BOLT 1/4-20 X 1.000 HHCS G5 Z 97 6440 NUT 5/16-18 JAM 44 1847 BOLT 1/4-20 X 1.000 HHCS G5 Z 98 6442 BRAKE HANDLE COVER 45 1389 BUSHING .25ID X .031G X .313 99	32	9146	BOLT 3/8-16 X 1.500 HHCS G5 Z	88	9992	PIN CLEVIS .250 X 1.500
35 1189 NUT 5/16-18 HEX TL Z 91 9006 BOLT 1/4-20 X .500 HH WF 36 8655 SEAT SLIDE PAIR 92 12323 STOP SWITCH WIRE (706) 37 9176 BOLT 5/16-18 X 1.000 HHCS G5 Z 93 12459 STOP SWITCH WIRE ASM (706) 38 1447 BOLT 5/16-18X11/16THD SHOULDER NI 12756 RUN LIGHT KIT (707) 39 9091 WASHER FLAT 3/8 SAE N NI 10184 LIGHTS (PAIR) (707) 40 9160 BOLT 1/4-20 X .875 HHCS NL G5 Z 94 6773-2 PARKING BRAKE HANDLE WDMT 41 1848 BOLT 1/4-20 X 1.250 HHCS G5 Z 95 6441 WASHER 3/8 SPRING 42 1849 BOLT 1/4-20 X 1.500 HHCS G5 Z 96 9172 BOLT SHOULDER 3/8 X 1/4 SH 43 1846 BOLT 1/4-20 X 1.000 HHCS G5 Z 97 6440 NUT 5/16-18 JAM 44 1847 BOLT 1/4-20 X 1.000 HHCS G5 Z 98 6442 BRAKE HANDLE COVER 45 1389 BUSHING .25ID X .031G X .313 99 9869 SPACER .250ID .312OD .625 BR 46 9502 SPRING PEDAL RIGHT WOUND 101<	33	6293-16	PEDAL BRAKE - ZINC PLTD	89	4372	HANDHOLD
36 8655 SEAT SLIDE PAIR 92 12323 STOP SWITCH WIRE (706) 37 9176 BOLT 5/16-18 X 1.000 HHCS G5 Z 93 12459 STOP SWITCH WIRE ASM (706) 38 1447 BOLT 5/16-18X11/16THD SHOULDER NI 12756 RUN LIGHT KIT (707) 39 9091 WASHER FLAT 3/8 SAE N NI 10184 LIGHTS (PAIR) (707) 40 9160 BOLT 1/4-20 X .875 HHCS NL G5 Z 94 6773-2 PARKING BRAKE HANDLE WDMT 41 1848 BOLT 1/4-20 X 1.250 HHCS G5 Z 95 6441 WASHER 3/8 SPRING 42 1849 BOLT 1/4-20 X 1.500 HHCS G5 Z 96 9172 BOLT SHOULDER 3/8 X 1/4 SH 43 1846 BOLT 1/4-20 X .750 HHCS G5 Z 97 6440 NUT 5/16-18 JAM 44 1847 BOLT 1/4-20 X .031G X .313 99 9869 SPACER .250ID .312OD .625 BR 45 1389 BUSHING .25ID X .031G X .313 99 9869 SPACER .250ID .312OD .625 BR 46 9502 SPRING PEDAL RIGHT WOUND 100 12018 PANEL 706 LH SIDE 48 1854 WASHER NBR 14 FLAT MS Z	34	6309-16	PEDAL THROTTLE - ZINC PLTD	90	9116	
37 9176 BOLT 5/16-18 X 1.000 HHCS G5 Z 93 12459 STOP SWITCH WIRE ASM (706) 38 1447 BOLT 5/16-18X11/16THD SHOULDER NI 12756 RUN LIGHT KIT (707) 39 9091 WASHER FLAT 3/8 SAE N NI 10184 LIGHTS (PAIR) (707) 40 9160 BOLT 1/4-20 X .875 HHCS NL G5 Z 94 6773-2 PARKING BRAKE HANDLE WDMT 41 1848 BOLT 1/4-20 X 1.250 HHCS G5 Z 95 6441 WASHER 3/8 SPRING 42 1849 BOLT 1/4-20 X 1.500 HHCS G5 Z 96 9172 BOLT SHOULDER 3/8 X 1/4 SH 43 1846 BOLT 1/4-20 X .750 HHCS G5 Z 97 6440 NUT 5/16-18 JAM 44 1847 BOLT 1/4-20 X 1.000 HHCS G5 Z 98 6442 BRAKE HANDLE COVER 45 1389 BUSHING .25ID X .031G X .313 99 9869 SPACER .250ID .312OD .625 BR 46 9502 SPRING PEDAL LEFT WOUND 100 12018 PANEL 706 RH SIDE 47 9503 SPRING PEDAL RIGHT WOUND 101 12019 PANEL 706 LH SIDE 48 1854 WASHER NBR 14 FLAT MS Z 102	35	1189	NUT 5/16-18 HEX TL Z	91	9006	
38 1447 BOLT 5/16-18X11/16THD SHOULDER NI 12756 RUN LIGHT KIT (707) 39 9091 WASHER FLAT 3/8 SAE N NI 10184 LIGHTS (PAIR) (707) 40 9160 BOLT 1/4-20 X .875 HHCS NL G5 Z 94 6773-2 PARKING BRAKE HANDLE WDMT 41 1848 BOLT 1/4-20 X 1.250 HHCS G5 Z 95 6441 WASHER 3/8 SPRING 42 1849 BOLT 1/4-20 X 1.500 HHCS G5 Z 96 9172 BOLT SHOULDER 3/8 X 1/4 SH 43 1846 BOLT 1/4-20 X 1.000 HHCS G5 Z 97 6440 NUT 5/16-18 JAM 44 1847 BOLT 1/4-20 X 1.000 HHCS G5 Z 98 6442 BRAKE HANDLE COVER 45 1389 BUSHING .25ID X .031G X .313 99 9869 SPACER .250ID .312OD .625 BR 46 9502 SPRING PEDAL LEFT WOUND 100 12018 PANEL 706 RH SIDE 47 9503 SPRING PEDAL RIGHT WOUND 101 12019 PANEL 706 LH SIDE 48 1854 WASHER NBR 14 FLAT MS Z 102 9125 WASHER FLAT 3/8 USS W 49 8251 THROTTLE CABLE 74.5 IN 103	36	8655	SEAT SLIDE PAIR	92	12323	
39 9091 WASHER FLAT 3/8 SAE N NI 10184 LIGHTS (PAIR) (707) 40 9160 BOLT 1/4-20 X .875 HHCS NL G5 Z 94 6773-2 PARKING BRAKE HANDLE WDMT 41 1848 BOLT 1/4-20 X 1.250 HHCS G5 Z 95 6441 WASHER 3/8 SPRING 42 1849 BOLT 1/4-20 X 1.500 HHCS G5 Z 96 9172 BOLT SHOULDER 3/8 X 1/4 SH 43 1846 BOLT 1/4-20 X .750 HHCS G5 Z 97 6440 NUT 5/16-18 JAM 44 1847 BOLT 1/4-20 X 1.000 HHCS G5 Z 98 6442 BRAKE HANDLE COVER 45 1389 BUSHING .25ID X .031G X .313 99 9869 SPACER .250ID .312OD .625 BR 46 9502 SPRING PEDAL LEFT WOUND 100 12018 PANEL 706 RH SIDE 47 9503 SPRING PEDAL RIGHT WOUND 101 12019 PANEL 706 LH SIDE 48 1854 WASHER NBR 14 FLAT MS Z 102 9125 WASHER FLAT 3/8 USS W 49 8251 THROTTLE CABLE 74.5 IN 103 12039 FOAM 2.25 X .88 X 4.500 BLACK 50 9058 NUT 5/16-24 JAM 104 1	37	9176	BOLT 5/16-18 X 1.000 HHCS G5 Z	93	12459	
40 9160 BOLT 1/4-20 X .875 HHCS NL G5 Z 94 6773-2 PARKING BRAKE HANDLE WDMT 41 1848 BOLT 1/4-20 X 1.250 HHCS G5 Z 95 6441 WASHER 3/8 SPRING 42 1849 BOLT 1/4-20 X 1.500 HHCS G5 Z 96 9172 BOLT SHOULDER 3/8 X 1/4 SH 43 1846 BOLT 1/4-20 X .750 HHCS G5 Z 97 6440 NUT 5/16-18 JAM 44 1847 BOLT 1/4-20 X 1.000 HHCS G5 Z 98 6442 BRAKE HANDLE COVER 45 1389 BUSHING .25ID X .031G X .313 99 9869 SPACER .250ID .312OD .625 BR 46 9502 SPRING PEDAL LEFT WOUND 100 12018 PANEL 706 RH SIDE 47 9503 SPRING PEDAL RIGHT WOUND 101 12019 PANEL 706 LH SIDE 48 1854 WASHER NBR 14 FLAT MS Z 102 9125 WASHER FLAT 3/8 USS W 49 8251 THROTTLE CABLE 74.5 IN 103 12039 FOAM 2.25 X .88 X 4.500 BLACK 50 9058 NUT 5/16-24 JAM 104 1019 CABLE TIE - BIG BLACK T40ROW 51 12347 SWIVEL SCREW 105 12249 ENGINE - 6.5HP OHC (706)	38	1447	BOLT 5/16-18X11/16THD SHOULDER	NI		• •
41 1848 BOLT 1/4-20 X 1.250 HHCS G5 Z 95 6441 WASHER 3/8 SPRING 42 1849 BOLT 1/4-20 X 1.500 HHCS G5 Z 96 9172 BOLT SHOULDER 3/8 X 1/4 SH 43 1846 BOLT 1/4-20 X 1.500 HHCS G5 Z 97 6440 NUT 5/16-18 JAM 44 1847 BOLT 1/4-20 X 1.000 HHCS G5 Z 98 6442 BRAKE HANDLE COVER 45 1389 BUSHING .25ID X .031G X .313 99 9869 SPACER .250ID .312OD .625 BR 46 9502 SPRING PEDAL LEFT WOUND 100 12018 PANEL 706 RH SIDE 47 9503 SPRING PEDAL RIGHT WOUND 101 12019 PANEL 706 LH SIDE 48 1854 WASHER NBR 14 FLAT MS Z 102 9125 WASHER FLAT 3/8 USS W 49 8251 THROTTLE CABLE 74.5 IN 103 12039 FOAM 2.25 X .88 X 4.500 BLACK 50 9058 NUT 5/16-24 JAM 104 1019 CABLE TIE - BIG BLACK T40ROW 51 12347 SWIVEL SCREW 105 12249 ENGINE - 6.5HP OHC (706)	39	9091	WASHER FLAT 3/8 SAE N	NI	10184	
42 1849 BOLT 1/4-20 X 1.500 HHCS G5 Z 96 9172 BOLT SHOULDER 3/8 X 1/4 SH 43 1846 BOLT 1/4-20 X 1.000 HHCS G5 Z 97 6440 NUT 5/16-18 JAM 44 1847 BOLT 1/4-20 X 1.000 HHCS G5 Z 98 6442 BRAKE HANDLE COVER 45 1389 BUSHING .25ID X .031G X .313 99 9869 SPACER .250ID .312OD .625 BR 46 9502 SPRING PEDAL LEFT WOUND 100 12018 PANEL 706 RH SIDE 47 9503 SPRING PEDAL RIGHT WOUND 101 12019 PANEL 706 LH SIDE 48 1854 WASHER NBR 14 FLAT MS Z 102 9125 WASHER FLAT 3/8 USS W 49 8251 THROTTLE CABLE 74.5 IN 103 12039 FOAM 2.25 X .88 X 4.500 BLACK 50 9058 NUT 5/16-24 JAM 104 1019 CABLE TIE - BIG BLACK T40ROW 51 12347 SWIVEL SCREW 105 12249 ENGINE - 6.5HP OHC (706)	40	9160	BOLT 1/4-20 X .875 HHCS NL G5 Z	94	6773-2	PARKING BRAKE HANDLE WDMT
43 1846 BOLT 1/4-20 X .750 HHCS G5 Z 97 6440 NUT 5/16-18 JAM 44 1847 BOLT 1/4-20 X 1.000 HHCS G5 Z 98 6442 BRAKE HANDLE COVER 45 1389 BUSHING .25ID X .031G X .313 99 9869 SPACER .250ID .312OD .625 BR 46 9502 SPRING PEDAL LEFT WOUND 100 12018 PANEL 706 RH SIDE 47 9503 SPRING PEDAL RIGHT WOUND 101 12019 PANEL 706 LH SIDE 48 1854 WASHER NBR 14 FLAT MS Z 102 9125 WASHER FLAT 3/8 USS W 49 8251 THROTTLE CABLE 74.5 IN 103 12039 FOAM 2.25 X .88 X 4.500 BLACK 50 9058 NUT 5/16-24 JAM 104 1019 CABLE TIE - BIG BLACK T40ROW 51 12347 SWIVEL SCREW 105 12249 ENGINE - 6.5HP OHC (706)	41	1848	BOLT 1/4-20 X 1.250 HHCS G5 Z	95		
44 1847 BOLT 1/4-20 X 1.000 HHCS G5 Z 98 6442 BRAKE HANDLE COVER 45 1389 BUSHING .25ID X .031G X .313 99 9869 SPACER .250ID .312OD .625 BR 46 9502 SPRING PEDAL LEFT WOUND 100 12018 PANEL 706 RH SIDE 47 9503 SPRING PEDAL RIGHT WOUND 101 12019 PANEL 706 LH SIDE 48 1854 WASHER NBR 14 FLAT MS Z 102 9125 WASHER FLAT 3/8 USS W 49 8251 THROTTLE CABLE 74.5 IN 103 12039 FOAM 2.25 X .88 X 4.500 BLACK 50 9058 NUT 5/16-24 JAM 104 1019 CABLE TIE - BIG BLACK T40ROW 51 12347 SWIVEL SCREW 105 12249 ENGINE - 6.5HP OHC (706)	42	1849	BOLT 1/4-20 X 1.500 HHCS G5 Z			
45 1389 BUSHING .25ID X .031G X .313 99 9869 SPACER .250ID .312OD .625 BR 46 9502 SPRING PEDAL LEFT WOUND 100 12018 PANEL 706 RH SIDE 47 9503 SPRING PEDAL RIGHT WOUND 101 12019 PANEL 706 LH SIDE 48 1854 WASHER NBR 14 FLAT MS Z 102 9125 WASHER FLAT 3/8 USS W 49 8251 THROTTLE CABLE 74.5 IN 103 12039 FOAM 2.25 X .88 X 4.500 BLACK 50 9058 NUT 5/16-24 JAM 104 1019 CABLE TIE - BIG BLACK T40ROW 51 12347 SWIVEL SCREW 105 12249 ENGINE - 6.5HP OHC (706)	43	1846	BOLT 1/4-20 X .750 HHCS G5 Z	97		
46 9502 SPRING PEDAL LEFT WOUND 100 12018 PANEL 706 RH SIDE 47 9503 SPRING PEDAL RIGHT WOUND 101 12019 PANEL 706 LH SIDE 48 1854 WASHER NBR 14 FLAT MS Z 102 9125 WASHER FLAT 3/8 USS W 49 8251 THROTTLE CABLE 74.5 IN 103 12039 FOAM 2.25 X .88 X 4.500 BLACK 50 9058 NUT 5/16-24 JAM 104 1019 CABLE TIE - BIG BLACK T40ROW 51 12347 SWIVEL SCREW 105 12249 ENGINE - 6.5HP OHC (706)	44	1847	BOLT 1/4-20 X 1.000 HHCS G5 Z	98		
47 9503 SPRING PEDAL RIGHT WOUND 101 12019 PANEL 706 LH SIDE 48 1854 WASHER NBR 14 FLAT MS Z 102 9125 WASHER FLAT 3/8 USS W 49 8251 THROTTLE CABLE 74.5 IN 103 12039 FOAM 2.25 X .88 X 4.500 BLACK 50 9058 NUT 5/16-24 JAM 104 1019 CABLE TIE - BIG BLACK T40ROW 51 12347 SWIVEL SCREW 105 12249 ENGINE - 6.5HP OHC (706)	45	1389	BUSHING .25ID X .031G X .313	99		
48 1854 WASHER NBR 14 FLAT MS Z 102 9125 WASHER FLAT 3/8 USS W 49 8251 THROTTLE CABLE 74.5 IN 103 12039 FOAM 2.25 X .88 X 4.500 BLACK 50 9058 NUT 5/16-24 JAM 104 1019 CABLE TIE - BIG BLACK T40ROW 51 12347 SWIVEL SCREW 105 12249 ENGINE - 6.5HP OHC (706)	46	9502	SPRING PEDAL LEFT WOUND	100	12018	
49 8251 THROTTLE CABLE 74.5 IN 103 12039 FOAM 2.25 X .88 X 4.500 BLACK 50 9058 NUT 5/16-24 JAM 104 1019 CABLE TIE - BIG BLACK T40ROW 51 12347 SWIVEL SCREW 105 12249 ENGINE - 6.5HP OHC (706)	47	9503	SPRING PEDAL RIGHT WOUND			
49 8251 THROTTLE CABLE 74.5 IN 103 12039 FOAM 2.25 X .88 X 4.500 BLACK 50 9058 NUT 5/16-24 JAM 104 1019 CABLE TIE - BIG BLACK T40ROW 51 12347 SWIVEL SCREW 105 12249 ENGINE - 6.5HP OHC (706)	48	1854	WASHER NBR 14 FLAT MS Z	102		
50 9058 NUT 5/16-24 JAM 104 1019 CABLE TIE - BIG BLACK T40ROW 105 12249 ENGINE - 6.5HP OHC (706)		8251	THROTTLE CABLE 74.5 IN			
	50	9058	NUT 5/16-24 JAM			
52 12348 RETURN SPRING 12594 FNGINE - 7HP W/COII (707)	51	12347	SWIVEL SCREW	105		• • •
· · · · · · · · · · · · · · · · · · ·	52	12348	RETURN SPRING		12594	ENGINE - 7HP W/COIL (707)
53 11997-2 BRAKE ROD FRONT 706 GBLK	53	11997-2	BRAKE ROD FRONT 706 GBLK			

PARTS LIST MODEL 7XX

REF	PART		REF	PART	
NO	NO	DESCRIPTION	NO	NO	DESCRIPTION
ASM	5957	DRIVER PULLEY 30S 217429	141	1469	WASHER .625ID 1.062OD .062THK Z
		(INCL 107 – 112)	142		AXLE HEX WDMT- ZINC PLTD
107	**	STATIONARY SHEAVE	143	9511H	BRAKE DISC 6 HEX
108	200349	BUSHING	144	5222-16	SPACER 1.000ID X 1.2500D X 1.250L
109	**	MOVEABLE SHEAVE	145	6783-16	SPACER 1.000ID 12G 4.125L
110	**	SHOE ASSEMBLY	146	2265-16	SPACER 1.000ID 12G .750L ZINC
111	**	HUB	147	3941H	BEARING PRECISION, SEAL .875HEX
112	**	DRUM	148	6617	BRG FLNG-HEAVY YELLOW
ASM	5958	DRIVEN PULLEY 30S 217610	149	1194	WASHER 3/4 SAE FLAT
		(INCL 114 – 120)	150	9162	NUT 3/4-10 HEX TL Z
114	2477	RETAINING RING	151	9338	SPROCKET LA 420P 60T
115	**	CAM	152	6280H	SPROCKET HUB HEX
116	8605	SPRING	153	6701	BOLT 5/16-18 X 1.250 SHCS
117	6804	BUTTON NYLON	154	11928-5	CENTER BAR 706 RED BARON
118	**	BUSHING	155	6320	HEADREST SGL PLAIN
119	**	STATIONARY SHEAVE	156	5447	SAFETY FLAG - 6FT
120	**	MOVEABLE SHEAVE	157	12016-2	HEADREST FRAME GBLK
121	5959	BELT 30S 203589 27.4 OC	158	9810	BRAKE PAD SVC KIT (INCL 159-161)
122	9060	WASHER 5/16 TYPE A PLAIN SAE	159	**	ANVIL W/LINING
123	1356	STUD ASM	160	**	BRAKE LINING
124	1136	NUT 5/8-18 CL HEX JAM Z	161	3928	BACKING PLATE
125	9101	BOLT 5/16-24 X .500 HHCS G5 NL	162	3930	ACTUATOR PIN
126	8204	BOLT 5/16-24 X 2.250 HHCS G5 YZ	163	3931	ADJUSTER PIN
127	1124	WASHER 5/16 SL Z	164	3932	NUT JAM
128	1398	WASHER 21/64 ID X 1 1/4 X 1/8	165	9158	BOLT 3/8-16 X 2.250 HHCS
129	8720	SPROCKET 420P 9T INTEGRAL KEY	ASM		MB-1 SERVICE KIT (INCL 166-168)
130	3403	KEY 3/16SQ X 2.000	166	**	GROOVE PIN
131	1119	SPACER .625ID 1.062OD .125THK Z	167	**	LEVER
132	1938	SPACER .75ID 11GA .375 ZI	168	**	BRAKE HOUSING
133	11808	CAP VINYL 1.5 ID 1.5LG .06 BLK	169	11361	BOLT - FLAG MTG
134	11775-2	PLATE COVER 2XX4XX GBLK	170	6452	BOLT 3/8-16 X 5.000 HHCS G5 Z
136	8231	COVER PLATE EXTENSION	171	2386	BOLT 3/8-16 X 3.500 HHCS G5 Z
137	8258	RIVET AL/AL .25GRIP .125DIA	172	11943-2	LEVER STEERING PIVOT
138	11806-2	CHASSIS WLDMNT BLK 2XX4XX			
139	10342	SPANNER 5/8ID X 14G X 5.125			
140	2777	JACKSHAFT 5/8 X 10.812			
			A CRA	A C C T A D I	V

ASM - ASSEMBLY

NI - NOT ILLUSTRATED

** - NOT SOLD SEPERATELY

- 1) Seek Part(s) from your models illustrated diagram, cross over REF# to PART#

2) Type PART# into sites [Search Box] at GoKartsRus.com OPEN IN NEW TAB FOR THE CHICK LINK, SELECT OPEN IN NEW TAB FOR THE CHICK LINK, SELECT OPEN IN NEW TAB FOR THE CHICK LINK, SELECT OPEN IN NEW TAB

3) Add all needed parts to Shopping Cart | Complete "Checkout" |

If a part does not come up in a Site Search, please Contact Us (include part# in email)