Operator's Manual SUPPLEMENT

MANCO MODEL NO. 806-01 806-50

WARNING:
Read Engine
Owner's Manual,
Vehicle Operator's
Manual, and
Supplement
Carefully Before
Operating
Vehicle.

Parts List

1) Seek Part(s) from your models illustrated diagram, cross over REF# to PART# 2) Type PART# into sites [Search Box] at GoKartsRus.com TIP! - RIGHT CLICK LINK, SELECT OPEN IN NEW TAB 3) Add all needed parts to Shopping Cart | Complete "Checkout" | \[\sqrt{Done!} \] If a part does not come up in a Site Search, please Contact Us (include part# in email)

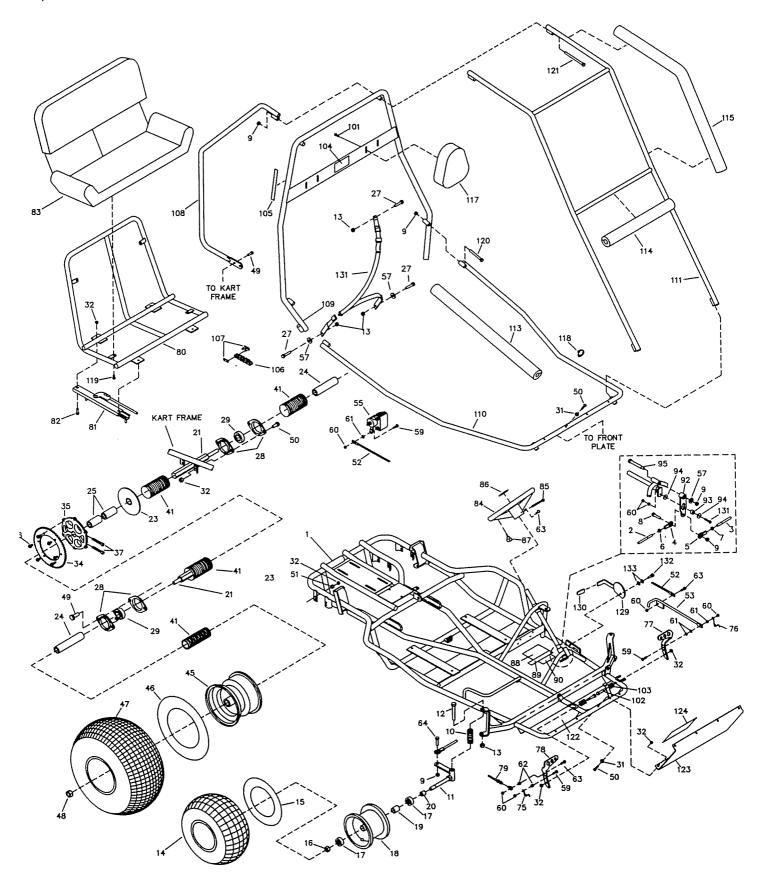
THIS VEHICLE IS FOR OFF-ROAD USE ONLY

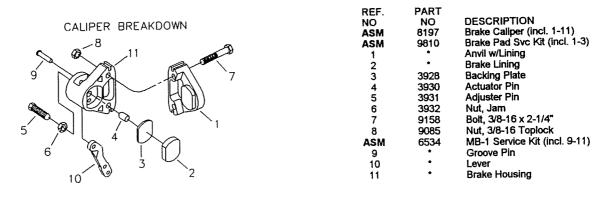
BEFORE OPERATING THIS VEHICLE, THE OWNER AND/OR OPERATOR MUST UNDERSTAND THE VEHICLE WAS NOT DESIGNED OR MANUFACTURED TO MEET SPECIFICATIONS FOR USE ON PUBLIC ROADS, STREETS, HIGH-WAYS, OR THOROUGHFARES AND HAVE READ AND HAVE AN UNDERSTANDING OF ALL THE INSTRUCTIONS FOR SAFE ASSEMBLY AND OPERATION AS WELL AS THE INSTRUCTIONS GOVERNING THE ENGINE AND OTHER PORTIONS OF THE VEHICLE.

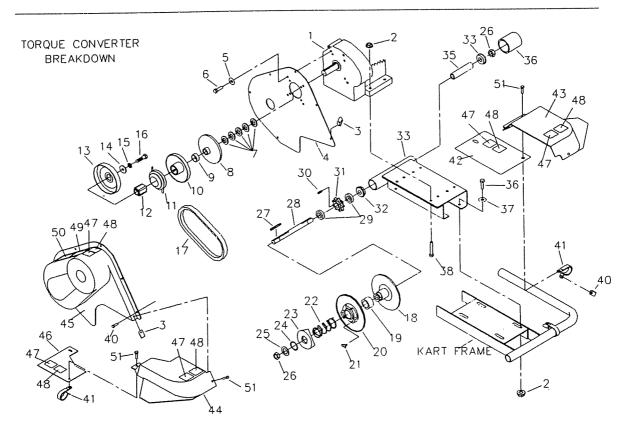
5/99 9206R1

REPAIR PARTS - 806-01 & 806-50

			055	DADT	
REF.	PART		REF.	PART	DESCRIPTION
NO.	<u>NO.</u>	DESCRIPTION	<u>NO.</u>	<u>NO.</u>	DESCRIPTION
1	8675-7	Frame - Green (806-01)	69	The second	
•	8675-20	Frame - Yellow (806-50)	70	*B-40-70-70-70-401	
2	8341 3224	Tie Rod, 23 inch Tie Rod, 8-3/4 inch	71 72		
3 4	1414	Rod End - RH	72 73		,
5	1415	Rod End - LH	74		
6	9092	Nut, 3/8-24 RH Jam	75	9503	Spring, Right Wound
7	9094	Nut, 3/8-24 LH Jam	76	9502	Spring, Left Wound
8	9145	Bolt, 3/8-16 x 1-3/4"	77	1436	Brake Pedal
9	9085	Nut, 3/8-16 Toplock	78	6309	Throttle Pedal, Trimmed
10	8448	Compression Spring	79	8251	Throttle Cable
11	2457	Spindle, Right	80	8688-2	Seat Frame Weldment
NI	2458	Spindle, Left	81	6722	Seat Slide Pair
12	8453	Bolt, 1/2-13 x 6-1/2" Nut, 1/2-13 Toplock	82	2264	Bolt, 5/16-18 x 3/4"
13	1012 4915	Tire, 145/70 x 6 Knobby	83	8692 6038	Seat Back/Bottom Steering Wheel
14 15	3802	Inner Tube, 6"	84 85	9080	Bolt, 1/4-20 x 2-3/4"
16	1046	Nut, 5/8-11 Toplock	86		Boll, 174-20 X 2 O. I
17	5090	Bearing, 5/8 ID	87	6394	Stop Switch Assembly
18	9309FP	Wheel Assembly, Front (incl. 14-19)	88	4504	Decal, Yellow Warning
19	5950	Spanner, 5/8 ID x 2-1/8"	89	8153	Decal, Age Restriction
20	5157	Spacer, 5/8 ID x 3/4"	90	8399	Decal, Seat Belt Warning
21	8757	Axle Weldment	91	1848	Bolt, 1/4-20 x 1-1/4"
22			92	9834-2	Steering Crank Weldment
23	6314H	Brake Rotor	93	9873	Cam Follower Bearing
24	4662	Spacer, 1" ID x 4-1/4"	94	9872	Washer, 1/4 Flat
25	4913	Spacer, 1" ID x 3" Seat Belt, Shoulder / Lap	95	9871	Shoulder Bolt,1/2 x 3
26 27	8373 9188	Bolt, 1/2-13 x 1-1/2"	96		
27 28	6617	Bearing Flange	97 98		
29	3941H	Bearing, 1" ID	99	~~~~	
30		200	100		
31	9060	Washer, 5/16" Flat	101	5839	Bolt, 1/4-20 x 3/4" Flanged Whiz
32	1189	Nut, 5/16-18 Toplock	102	1447	Pedal Bolt
33	9186	Bolt, 5/16-18 x 1-1/2 GR5	103	9091	Washer, 3/8 Flat
ASM	6420H	Sprocket Asm. (incl. 34-37)	104	8138	Decal, Warning: Long Hair
34	6282	Sprocket 420P 54T	105	6540	Decal, Warning: Wear Helmet
35	6280H	Sprocket Hub	106	9343	Chain, 420 x 71 Links plus Master Link
36	9006	Bolt, 1/4-20 x 1/2" Whiz Flange Bolt, 5/16-18 x 1-1/4" SHCS	107	2037	Master Link, 420 Chain
37 38	6701	Boit, 5/10-10 x 1-1/4 5/100	108	8702-2	Rear Bar
39			109	8700-2 8699-2	Center Bar Front Bar
40			110 111	8701-2	Overhead Bar (806-01)
41	K806-01	Axle Guard Kit	111	10472	Overhead Bar (806-50)
42	43-17-mem med		112		
43			113	10425B	Foam, 30" Black
44	/4-m		114	8728B	Foam, 19-1/2" Black
ASM	10381	Wheel Asm, Rear (incl. 45-47)	115	8725B	Foam, 37" Black
45	10324H	Wheel Rim, 8"	116	8463	Spacer, 1" ID x 2.625"
46	1430	Inner Tube, 8" (Repair Part Only) Tire, 18/9.5 X 8" Tubeless	117	6320	Headrest
47 48	3548 9162	Nut, 3/4-10 Toplock	118	8730 1976	Plastic Hose Clamp, 1-1/4" ID Bolt, 1/4-20 x 5/8" Flanged Whiz
46 49	9176	Bolt, 5/16-18 x 1"	119 120	1876 2386	Bolt, 3/8-16 x 3-1/2"
50	6573	Bolt, 5/16-18 x 1-3/4"	120	6452	Bolt, 3/8-16 x 5"
51	9674	Spacer, 3/8 ID x 3/8"	122	1441	Decal, Front Floor Pan
52	10505	Brake Rod Rear	123	10490-2	Front Plate
53	10506	Brake Rod Front	124	8419	Decal, Front Plate Checkered (806-01)
54				5405	Decal, Front Plate Yellow Jacket (806-50)
55	8197	Brake Caliper	125	*****	
56		Markey 4/0 Flat	126		
. 57	9022	Washer, 1/2 Flat	127	4848-1170-01-00	
58	4047	Bolt 1/4-20 v 1"	128	0070.5	Baddan Broke Usadle
59 60	1847 9057	Bolt, 1/4-20 x 1" Nut, 1/4-20 Toplock	129	8673-2	Parking Brake Handle
60 61	905 <i>1</i> 1854	Washer, No. 14 Flat	130	4900 1840	Brake Handle Cover Bolt, 1/4-20 x 1-1/2"
62	1389	Bushing, 1/4" ID x 5/16	131 132	1849 9172	Bolt, 3/8 x 1/4 Shoulder
63	9160	Bolt, 1/4-20 x 7/8"	132	6441	Washer, 3/8 ID Spring
64	9146	Bolt, 3/8-16 x 1-1/2"	NI	9247R4	Assembly Instructions
65	*******		NI	6477	Dingo Operator's Manual
66	******		NI	2684E	Tecumseh Engine Manual
67					
68	*******		ASM	= Assembly	NI = Not Illustrated







REF.	PART		REF.	PART		REF.	PART	
NO	NO	DESCRIPTION	NO	NO	DESCRIPTION	NO	NO	DESCRIPTION
1	10131	Engine, Tecumseh 6hp	22	6805	Spring	45	8199	Cover
ż	1263	Nut, 5/16-18 Whiz Flange	23	*	Cam	46	8442	Deck Cover, Left
3	2449	Nut, Tinnerman	24	2477	Retaining Ring	47	4912	Decal, Warning: Guard
4	8200	Cover Panel	25	8193	Washer, Cup	48	1049	Decal, Caution
5	9060	Washer, 5/16 Flat	26	9155	Nut, 5/8-11 Jam	49	8138	Decal, Warning: Entanglement
6	9101	Bolt, 5/16-24 x 1/2"	27	3403	Key, 3/16 sq x 2"	50	6958	Decal, Tire Pressure
7	1194	Washer, 3/4 Flat	28	8219	Jackshaft	51	1876	Bolt, 1/4-20 x 5/8" Whiz Flange
SM	5957	Driver Pulley Asm (incl 8-13)	29	1119	Spacer, 5/8 ID x 1/8"	NI	9677	Decal, Warning: Hot Surfaces
8	*	Stationary Sheave	30	1031	Key, 3/16 sq x 1/2"	NI	9678	Decal, Warning: Eng. Exhaust
9	200349	Bushing	31	1125s	Sprocket, 9T #420	NI	5964	Decal, Oil Warning
10	*	Moveable Sheave	32	5090	Bearing			
11	•	Shoe Assembly	33	8908	Chassis			
12	•	Hub	34	2430	Spanner			
13	*	Drum	35	8194	Cap, Plastic			
14	1398	Washer, Flat	36	2264	Bolt, 5/16-18 x 3/4"			
15	1124	Washer, 5/16 Split Lock	37	9030	Washer, 5/16 Int. Lock			
16	8204	Bolt, 5/16-24 x 2-1/4"	38	6573	Bolt, 5/16-18 x 1-3/4"		÷	
17	8192	Belt	39	9006	Bolt, 1/4-20 x 1/2" Whiz Flange	:		
SM	8191	Driven Pulley Asm (incl 18-24)	40	8227	Nut, Tinnerman			
18	• '	Stationary Sheave	41	8266	Loop Clip 1"			· ·
19	•	Bushing	42	8443	Deck Cover, Right			
20	•	Moveable Sheave	43	8441	Caliper Cover, Right		= Not Availab	
21	6804	Button, Nylon	44	8440	Caliper Cover, Left	A:	SM = Assemb	ly NI = Not Illustrated